ROMGAZ

Investors Presentation Q4/Full Year 2024

https://www.romgaz.ro/en/summary-results-and-presentations-investors

Disclaimer



ROMGAZ Group (ROMGAZ or ROMGAZ Group or The Company) consists of SNGN ROMGAZ SA as parent company, Filiala de Înmagazinare Gaze Naturale Depogaz Ploiești SRL (subsidiary owned 100% by ROMGAZ SA) and ROMGAZ Black Sea Limited (100% owned by ROMGAZ).

This document was prepared by SNGN ROMGAZ SA for the presentation of the Q4/FY 2024 Results (Q4 stands for the 4th Quarter).

This document is for your information only and all statements contained herein are related to intentions, assumptions and forecasts made by SNGN ROMGAZ S.A. or by its management. None of the information included herein shall be assumed as an invitation, an offer, a recommendation or an opinion expressed by SNGN ROMGAZ S.A. to subscribe, purchase or sell any securities. Also, this document and all information included herein shall not form the basis of any contract, investment decision or commitment whatsoever. This document and all information included herein shall not be treated as a consultancy or advice whatsoever.

This presentation is not an offer for sale of securities in the United States or any other jurisdiction. The Company's shares have not been and will not be registered under the US Securities Act of 1933 (the "Securities Act") or with any security's regulatory authority of any state or other jurisdiction of the US.

To the extent available, the industry, market and competitive position data contained in this presentation has come from official or third-party sources. While the Company believes that each of these publications, studies and surveys has been prepared by a reputable source, the Company has not independently verified the data contained therein. Accordingly, undue reliance should not be placed on any of the industry, market or competitive position data contained in this presentation.

This presentation may include certain forward-looking statements, beliefs or opinions. No representation is made that any of these statements, beliefs or opinions will be achieved. There are a number of risks, uncertainties and factors that could cause actual results and developments to differ materially from those expressed or implied by these statements, beliefs or opinions. Past performance of the Company cannot be relied on as a guide to future performance.

This document does not purport to contain all information that may be necessary in respect of the Company or its securities and each person receiving this document should make an independent assessment.

Neither SNGN ROMGAZ S.A. nor its directors, management, employees and their consultancies can be held responsible for any losses or damages howsoever arising, directly or indirectly, from any use of this document or its contents.

All figures included in this presentation are rounded ("round to nearest" method).


Contents



01 HIGHLIGHTS

ROMGAZ in a Nutshell
Performance in 2024 / Main regulatory framework

- **O2** STRONG POSITION IN ROMANIA AND CEE
- **03** RELEVANT GROWTH OPPORTUNITIES
- 04 FINANCIAL PERFORMANCE, CAPEX, DIVIDENDS
- **05** ESG MINDSET TO ENHANCE EFFICIENCY
- **06** EXPERIENCED MANAGEMENT
- 07 BLUE CHIP ON THE BVB





HIGHLIGHTS

ROMGAZ - in a Nutshell

ROMGAZ

State's ownership, experienced Management Team, Blue-chip on the BVB

Top gas producer in Romania, Strong position in the CEE

Growth
opportunities
driven by energy
sector evolution
and expected
GDP growth

Strong Profitability and Robust Balance Sheet ESG mindset to strengthen operational efficiency

- ► 70% owned by the Romanian State
- ► Experienced Senior

 Management with strong local and industry understanding
- ➤ Stable Board of Directors appointed in 2023 for a 4-year mandate
- ► Commitment to governance confirmed by the listing on BVB as Blue Chip share

- ► Over 50% share in Romania's annual gas production
- ➤ Over 58% of domestic consumption in 2024*
- ➤ Over 90% of underground storage facilities
- ➤ Strategic asset for the energy security in Romania
- ► Among largest gas producers in the EU as well

- Important portfolio of onshore resources confirmed by the external audit
- Romania top natural gas producer in the EU post Neptun Deep
- ► Enhance client portfolio in the gas supply business
- ▶ lernut new power plant will improve the gas value chain

- ► Robust profit margins -Net Profit margin of 41% in FY 2024, and EBIT margin of 44%
- Continued strong operating cash flow generation
- Favorable Net Cash position at end-Dec 2024 offers room for further investments
- ► ROE (Return on Equity) of 25% at end-Dec 2024

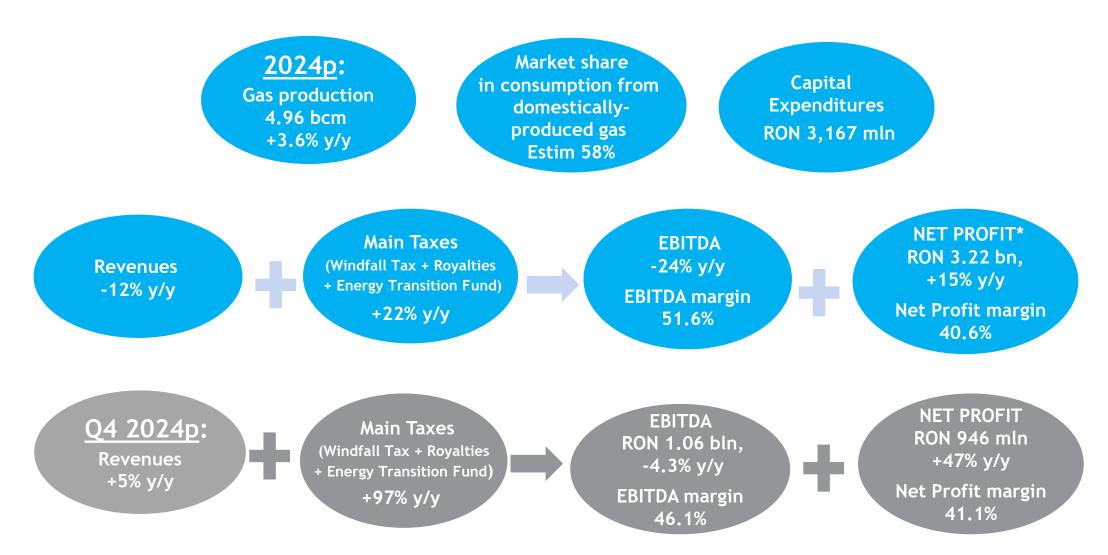
- Investments into efficiency lead to operational excellency
- ► Min 10% reduction of carbon, methane & other gas emissions by 2030 vs 2020 drive environmental responsible exploration
- ► Business Diversification through Green/brown field gas projects, Gas to Power projects to exploit marginal gas reservoirs

[►] Strong RRR of 97%

^{*} Romgaz estimates

ROMGAZ Group - Highlights of performance for preliminary Q4/FY 2024





Net Profit and Net Profit Rate at annual historical height!

ROMGAZ Group - Highlights of performance for 2024



Inaugural EUR 500 mln bond issue

The inaugural bond issue under the Euro Medium Term Notes Program of ROMGAZ (EMTN Programme) was concluded during a single day, on Sept 30, 2024. The issue amounts to EUR 500 mln, has an annual coupon of 4.75% and matures in 5 years on Oct 7, 2029. Investors demand was 10 times higher at EUR 5 billion - a premier on the corporate bond market in Romania.

GDRs delisted from the LSE

The Global Depositary Receipts (GDRs) issued by The Bank of New York Mellon (BNYM) have been delisted from the standard segment of the Official List of the UK Financial Conduct Authority and from the London Stock Exchange on Dec 31, 2024. The delisting was approved by the Extraordinary General Meeting of Shareholders of SNGN ROMGAZ SA on Sept 11, 2024.

10:1 Share capital increase with free shares

The share capital of SNGN ROMGAZ SA increased 10 times to RON 3,854,224,000 by incorporating equity reserves. Each shareholder received 9 free shares for each 1 share held at the registration date (May 29, 2024);

Inaugural credit rating from Fitch - revised

Fitch Ratings Limited revised the Outlook of the rating assigned to Romgaz from "Stable" to "Negative" and reaffirmed the Long-term Issuer Default Rating at "BBB-" - on Dec 17, 2024, following a similar action on the sovereign rating of Romania. The Rating "reflects Romgaz's dominant position in Romania's gas market, upstream production growth potential from the Neptun Deep and Caragele reservoir developments and conservative financial policy". The inaugural credit rating was granted on May 22, 2024.

Romania - 1st gas producer in EU in Q2

Romania ranked the **Top gas producer in the EU in Q2 2024**, with 2.30 bcm (+1% y/y) vs. Netherlands with 2.23 bcm (-17% y/y), according to the EC Quarterly Report on European Gas Markets.

Independent Audit of our onshore gas portfolio

The external independent audit of our onshore gas reserves and resources (as of end-2023) was completed by **DeGolyer & MacNaughton US**, and released in Q3 2024.

Romania - Overview of regulatory framework



GEO no. 156 / Dec 2024

▶ A special construction tax of 1.0% was introduced in 2025; application norms to be released.

GEO no. 91 / Oct 23, Law no. 228 / July 2024 Except for some existing concession agreements, gas royalties in production perimeters increased by 1.5 ppts starting Oct 2023; gas storage royalties increased to 3.5% of related revenues.

Law no. 296 /Oct 2023

► A 0.5% tax (or a 1% tax) on turnover of some companies operating in the oil and gas sector, starting with the fiscal year 2024.

GEO no. 27/2022 as amended

- ▶ Measures applicable to the energy & gas markets starting with Apr 2022 main provisions applicable include:
 - Regulated selling prices: during Apr 2024 Mar 2025 120 RON/MWh for the allocated gas delivered to households (HHs) and heat producers for the production of thermal energy for HHs;
 (Sept 2022 March 2024: 150 RON/MWh; April-August 2022: 150 RON/MWh for gas sold to HHs and 250 RON/MWh for the gas sold to HHs heat producers);
 - Windfall profit tax: Revenues from gas sold at regulated prices are exempted from the windfall tax;
 - Royalties due by gas producers for quantities sold at regulated prices are calculated based on these prices (instead of CEGH prices used for industrial clients);
 - Maximum 100 RON/MWh for the gas transferred to the Electricity Segment until end-March 2024;
 - Gas suppliers have capped sale prices: max 310 RON/MWh for HHs, and 370 RON/MWh for non-HHs with an annual consumption below 50,000 MWh and for heat producers and industrial parks until end-March 2025;
 - Gas storage: mandatory for gas suppliers/heat producers to secure the maximum between 30% of consumption of final clients during Nov 2024 Mar 2025 and 90% of the underground storages' capacity;
 - Energy: pricing norms until end-Mar 2025;
 - The Energy Transition Fund: contributors include energy producers (Sep 2022 Mar 2025).



ROBUST POSITION IN ROMANIA AND CEE

ROMGAZ business segments





Gas Exploration, Production & Supply

- Romania's largest producer and one of the largest suppliers
- Generating 89% of Revenues and over 100% EBITDA¹ in 2024.

8 Blocks onshore

4.96 bcm (2024)

around 3,000 wells²

>50% in domestic production and consumption



Underground Gas Storage

- 6% of Revenues and 6% in EBITDA in 2024
- Top operator of the underground storages in Romania.

5 underground storages

2.87 bcm

>90% market share



Electricity Production

- Iernut plant operates at low capacity to make room for new plant
- 5% of Revenues and -7% EBITDA in 2024 (EBITDA expected to return positive after new plant is finalized)
- Market share of 1.7% (H1 2024).

New State-of-the-Art
Power Plant in
construction

56.4% gross efficiency rate

450 MW



Other activities

- Support operations at Group level and others. Includes:
- wells workover,
- recompletions,
- special well operations,
- technological transport & maintenance
- Below 1% in Revenues in 2024.

Exploration and production portfolio



▶ Onshore

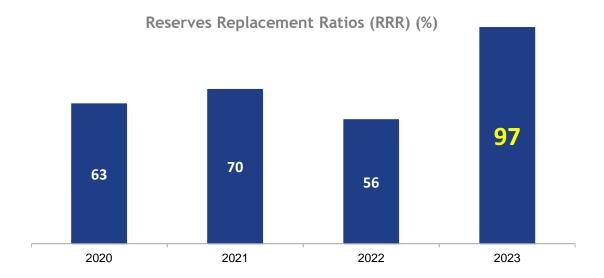
Titleholder and operator in 121 petroleum agreements & co-titleholder non-operator in 13 petroleum agreements.

Offshore

2 Petroleum agreements for offshore E&P in the Black Sea.

➤ 2023: Strong Reserve Replacement Ratio of 97.3%

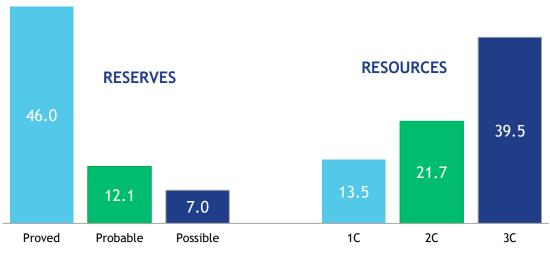
- Focus is on improving recovery rate of proved reserves;
- CAPEX for exploration, appraisal and production;
- Maintaining and extending our gas reserves and resources represent a strategic priority!



▶ Reserves independently audited as of end-2023

• Latest independent audit of the onshore reserves and resources (Dec 2023) by DeGolyer & MacNaughton, USA.

External Audit of Onshore Gas Reserves and Contingent Resources (bcm)



Exploration and production portfolio



Portfolio Developments in KEY PROJECTS and PARTNERSHIPS

ON-SHORE:

CARAGELE DEEP: Largest onshore discovery in the past 30 years; Ongoing exploration to unlock the full potential of the project

- □ "76 Rosetti" well in execution;
- □ "54 Damianca" well awarded, follows executions after 76 Rosetti finalization;
- □ "78 Rosetti" drilled; waiting for tests;
- □ 7 more wells in different stages of drilling preparations.

OFF-SHORE:

NEPTUN DEEP PERIMETER: 50% share through the subsidiary ROMGAZ BLACK SEA LIMITED

- ☐ Progressing in line with the work programs and the execution schedule; currently in the execution phase;
- □ STRATEGIC FOCUS on permitting activities, start construction and prepare to spud the first well in 2025; on schedule for drilling the first well in 2025 and first gas in 2027.

TRIDENT BLOCK: 12.2% working interest

- ☐ Seismic reprocessing finalized; Now preparing for wells drilling in Lira 2A
- ☐ In April 2024, NAMR approved the start of the 2nd stage (optional) of the evaluation-confirmation program for resources in IX Lira.

NEPTUN DEEP - Progressing in line with the plan

Aug 2022: ROMGAZ acquired ExxonMobil Exploration and Production Romania Limited (EMPERL) which holds 50% of rights and obligations in Neptun Deep water block. EMEPRL became ROMGAZ Black Sea Limited in Oct 2022.

Jun 2023: ROMGAZ and OMV Petrom announced the Final Investment Decision in Neptun Deep and submitted the FDPs to NAMR for 2 gas commercial fields

Aug 2023: The competent authority confirmed the Field Development Plans.
Development phase effectively starts

Dec 2023: over 80% of execution agreements awarded. Project will be delivered in collaboration with major global players (as Saipem, Transocean and Halliburton

May 2024: Cut of First Steel for the platform Topsides at Saipem yard in Indonesia

October 2024: First steel cut for the jacket at Saipem yard construction site at Arbatax, in Sardinia, Italy

Nov 2024: Transocean Barents, the mobile offshore drilling unit, arrived in Romania.

Transocean Barents was contracted to drill the production wells of Neptun Deep - operation planned to start in 2025.

2025:

All main contracts awarded; Focus on permitting activities; Start of construction.

Neptun Deep - largest gas offshore project in the EU




ROMGAZ holds 50% in "Neptun Deep" Project

- ► Remaining 50% owned by OMV Petrom, acting as the operator;
- ► ROMGAZ and OMV Petrom will invest up to EUR 4 billion (50% each, ROMGAZ; through its affiliate ROMGAZ Black Sea Limited).

The largest natural gas project in the Romanian area of the Black Sea

- > 7,500 km² large, 160 km from the shore, water depths between 100-1,000m;
- First gas production expected for 2027;
- Production at plateau: cca 8 bcm annually, for almost 10 years.



Romania will become the largest gas producer in the EU

- ☐ Largest natural gas project in the Romanian area of the Black Sea
- ☐ Romania will represent the top gas producer in the EU
- ☐ The most important transaction in the Romanian energy sector in the past 30 years
- □ Neptun Deep will ensure the **country's energy security**.

Significant impact on the Romanian gas market development

- ☐ The transaction represents a historical milestone in ROMGAZ corporate transformation and development. We will extend our natural gas portfolio, increase production, and consolidate our position as top player in Romania and other European markets.
- □ Development of commercial fields consists of infrastructure (10 wells, 3 subsea production systems and associated flow lines), an offshore platform, main gas pipelines to Tuzla, a gas metering station.
- ☐ The platform generates its own energy, operating at highest safety and environment protection standards. The entire infrastructure will be operated remotely by means of a digital twin. This allows process optimization and will contribute to improving environmental performance by efficient consumption and emission reduction.

Natural gas production - onshore



Natural Gas Production Overview - Strong performance in 2024

Production was higher by 3.6% in 2024 vs the previous year:

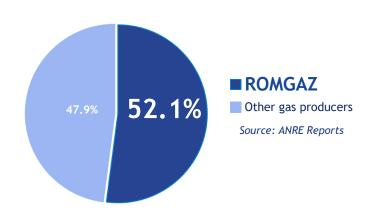
Average daily production 13.6 million m³

9 new wells in production = 75.4 million m³/year

201 wells subject to workover

164 wells restarted = 264 million m³/year

Continues to rank as TOP gas producer in Romania (11M 2024):





Gas Production Evolution (bcm)



Good performance in 2024 was due to:

- development of production infrastructure and connection of new wells to this infrastructure (this allowed to stream into production 9 new wells, with initial daily flow of 653 thousand m³);
- reactivation of an important number of wells through specific investment works (total daily flow of over 2,080 thousand m³);
- optimisation of exploitation of high potential wells;
- continuous rehabilitation projects of main mature gas fields, aiming to maximise production and recovery factors.

Annual decline of max 2.5% - a strategic objective!

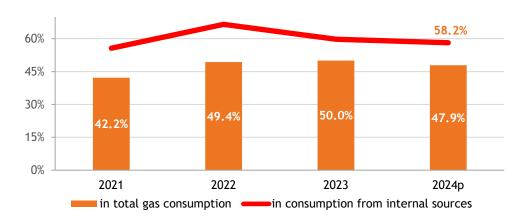
Main investments in production facilities in 2024:

- 4 production wells completed; other in different stages;
- 9 surface facilities completed, 28 in other stages;
- Recompletion, reactivation, capitalizable repairs for 201 wells.

Gas supply & sales

ROMGAZ

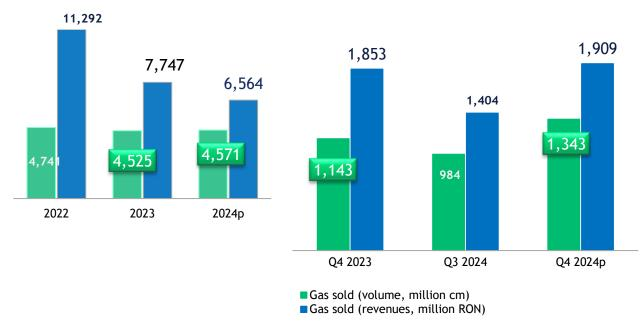
ROMGAZ weight* in national gas consumption



- Over 58% market share* in total gas consumption in Romania in full year 2024;
- □ Robust contribution of 48% in consumption covered from domestically-produced gas in 2024.

Portfolio of clients (volumes sold, FY 2024) Romania's 2 top gas suppliers (E.ON+ ENGIE) Large Producers of thermal / electrical energy Other clients

Gas sales Volumes (million m³) and Revenues (million RON)



- FY 2024: Gas revenues -15% as a result of a lower average selling price compared to 2023, on volumes +1% y/y;
- In Q4 alone: Gas Revenues +3% vs Q4 2023, with volumes sold +17% y/y;
- Gas sales in 2023 and 2024 strongly influenced by GEO no 27/2022.
- Transactions made through bilateral contracts on Commodities Exchange as well;
- Gas sales are generally peaking in Q1 and Q4;
- Optimisation of our gas value chain is important.

 $^{^{\}ast}$ ROMGAZ estimates; computed as Romgaz deliveries / Romania gas consumption

Underground gas storage



97

Q4 2024p

> 91% market share within the gas storage business

- Storage capacity is crucial for Romania and ROMGAZ, in terms of the country's energy security, economic growth and energy transition (lately, at the end of the injection cycle, more than 90% of storage capacity was used);
- ROMGAZ through its subsidiary Depogaz operates 5 underground storage facilities (total storage capacity of 2.87 bcm);
- In addition, ROMGAZ holds a 40% stake in JV with Engie Group Participations SA Depomures (0.3 bcm, 4th largest in Romania);
- Market share of 91% in Romania;
- Planned CAPEX of Depogaz target UGS capacity expansion and increase of daily injection and withdrawal capacities;
- 3.5% royalties on gross revenues.

| ROMGAZ Group: Underground Gas Storages - working capacities (mln cm/cycle) - | | | | | |
|---|-------|------------|-----|--|--|
| Bilciuresti | 1,310 | Ghercesti | 250 | | |
| Sarmasel | 900 | Balaceanca | 50 | | |
| Urziceni 360 | | | | | |
| Total Working Capacity: 2,870 mln cm | | | | | |

+3% 109 127 +37%

37

77

04 2023

14

■ Withdrawal

Q3 2024

Injection

334

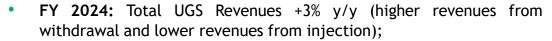
2024p

■ Capacity reservation

330

2023

Revenues from Storage (million RON)



• Q4/24: UGS revenues +37% y/y (higher capacity reservation and withdrawal revenues).

Storage Tariffs (RON/MWh)



Electricity production & trading

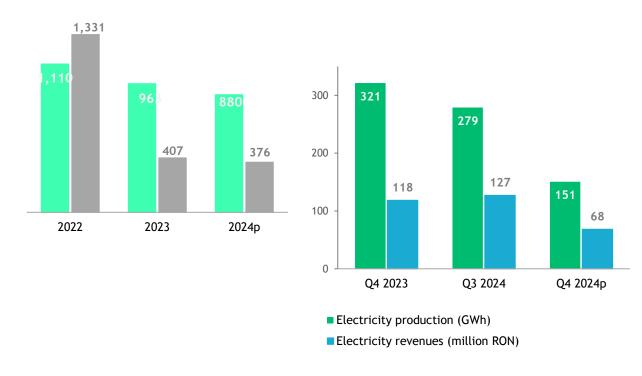


New Jernut Power Plant - State-of-the Art Investment

- Located in the middle of Romania's electricity system, Iernut Power Plant is well positioned to strengthen energy security and operational efficiency of the national grid;
- Gross electric power capacity 430 MW, with a gross efficiency of 56.4% at nominal load and max emissions NOx 50 mg/Ncm, CO₂ 100 mg/Ncm;
- 25% of total eligible investment costs for the new plant is a non-refundable financing from the National Investment Plan;
- The new contract to complete the remaining works entered in force on August 1, 2023;
- Status of execution as of end-October 2024: cca 95% completion for the overall turnkey project (and cca 71% for the new EPC contract to complete the works and put into operation the investment objective).



Existing (Old) Plant - Electricity production and revenues



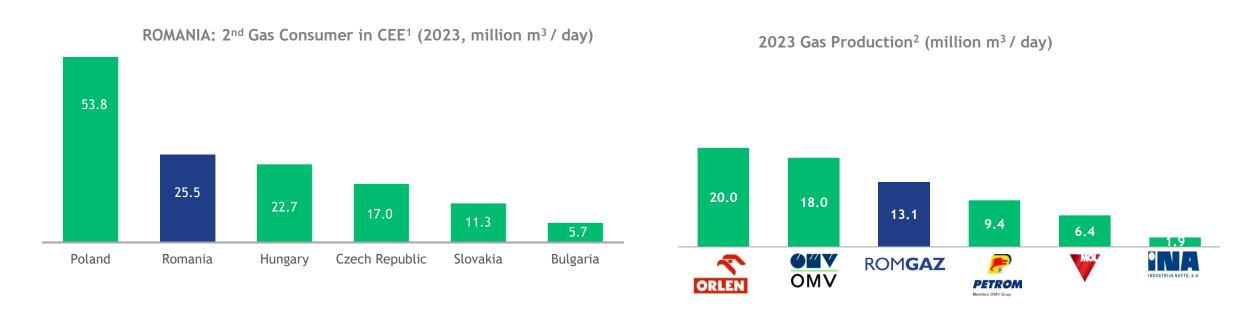
- **FY 2024:** Revenues from Electricity -8%, on production -8.5% y/y;
- Q4 alone: Production -53% y/y);
- Old plant was in operation with lower capacity to make room to the new one;
- In Q1, part of production was sold at 450 RON/MWh; in Q2 the capped price decreased to 400 RON/MWh (GEO no. 27/2022 amendments).



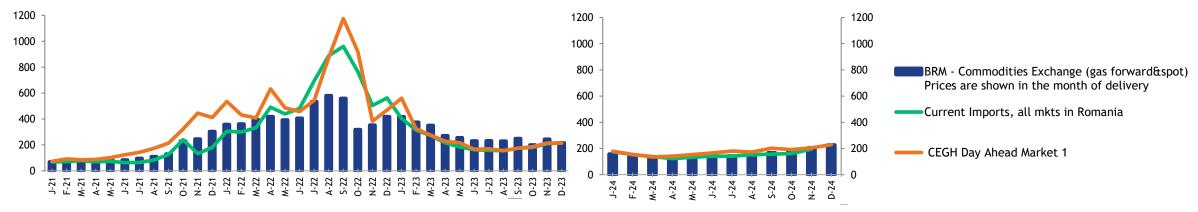
RELEVANT GROWTH OPPORTUNITIES

Romania: energy security provider as ROMGAZ positioned among leaders









Sources

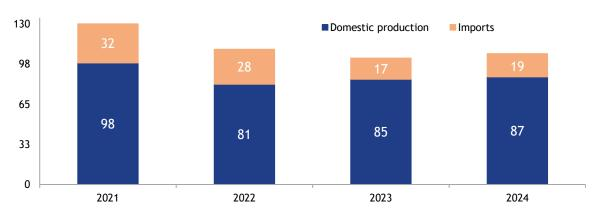
¹⁾ CEIC data; ROMGAZ computation for Romania.

²⁾Companies' reports, ROMGAZ computation; Petrom: Romania+abroad, OMV excluding Petrom.

Romania: Energy transition expected to reverse gas consumption evolution

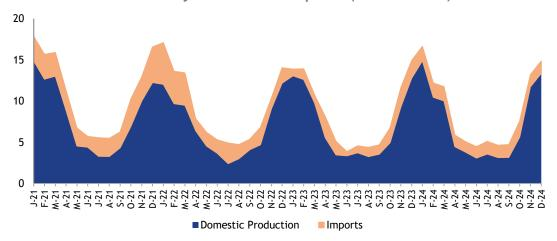


Total Natural Gas Consumption* (million MWh)

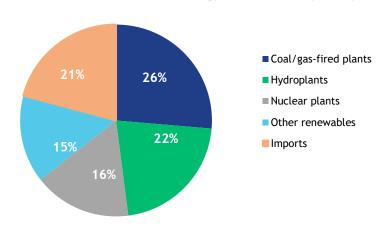


^{*}Including from underground storages

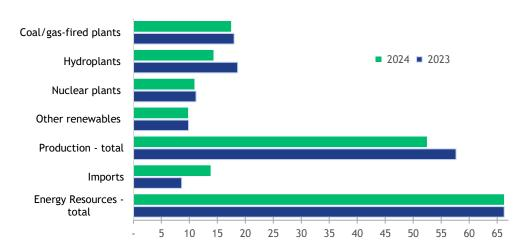
Seasonality of Gas Consumption (million MWh)



Mix of Energy Resources (2024)



Energy Resources Evolution - on sources (million MWh)



Growth strategy pillars

Build on its leading



Further develop existing portfolio allowing transition and mitigating climate change effects

- Grow production through new off-shore gas blocks in the Black Sea
- Maximize the recovery factor of existing production
- Strengthen efficiency and sustainability of existing production

+10 production wells in Neptun Deep

>50% annual RRR onshore



Opportunities by further strengthening market share and broadening energy portfolio

- New Power Plant going operational
- Photovoltaic energy & new gas-fired power plants

 (reduce the country's carbon emissions by switching from coal to gas)

430 MW @ lernut

+180 MW by 2030 in renewable



Operational efficiency through digital transformation and innovative solutions

 Management & automation of production to optimize operation under safe and reliable conditions, with low environment impact: SCADA + Extended data network capacity

Strengthen market position and foster profitability

- Increase domestic market share through comprehensive product offering beyond existing business (i.e. distribution, methanol and olefin production, Gas to Power, Hydrogen)
- Maximize value generation and develop trading at regional level

+3% Mkt share 2025 vs 2027



04 FINANCIAL PERFORMANCE, CAPEX, DIVIDENDS

Robust profitability margins



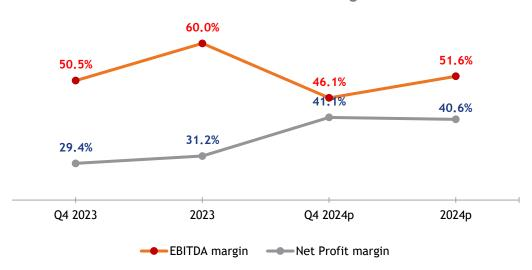
ROMGAZ Group: EBITDA by Segments (million RON)



Significant profitability rates despite volatility in gas prices and strong regulations

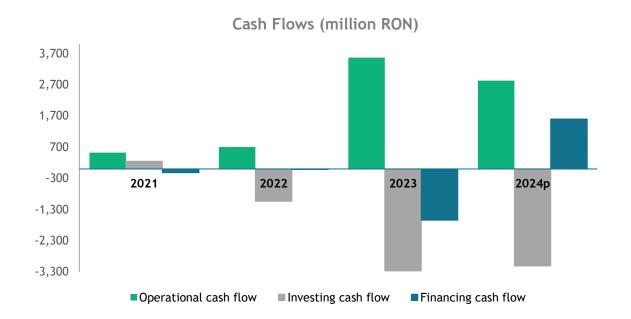
- Revenue generation is **driven by the evolution of gas prices**, **which were subject to regulations** imposed by GEO No. 27/2022 as amended, with impact in 2023 and 2024 (gas sold to HHs at regulated prices and required volumes).
- The EBITDA margin was robust in 2024, while net profit margin surged in 2024 compared with 2023 when solidarity tax was due.
- During Sept/2022 March/2024, transfer price gas deliveries intra-segments was regulated at 100 RON/MWh, according to OUG 27. No similar legal requirement is applicable afterwards.

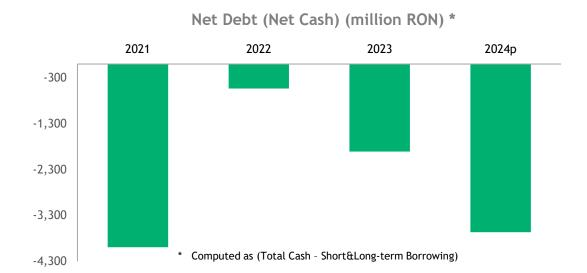
EBITDA and **Net Profit margins**

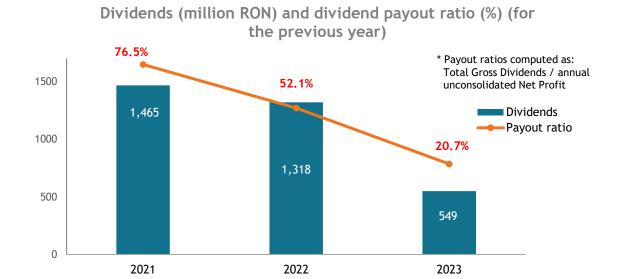


Strong cash generation, Dividend distribution







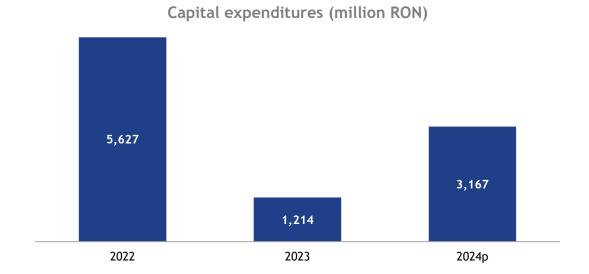


> Strong cash flow generation, Dividend distribution history and prospects

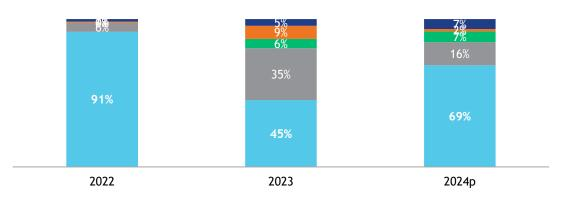
- ROMGAZ has a long dividend paying history due to its strong cash flow and stable financial position
- Majority state-owned companies may have a flexible dividend policy, with a payout-ratio below the 50% minimum requirement, if they finance own or subsidiaries' major energy projects - and upon approval from the Finance Ministry (GEO no 31/ March 2024).

Capital expenditures mainly driven by Neptun Deep development





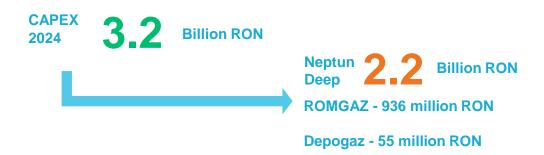




■ Neptun Deep ■ Equipment upgrades ■ Electricity (old & new) ■ Gas storage ■ Exploration

CAPEX driven by Neptun Deep

2024 developments:



- Exploration: 2 wells completed, other wells in drilling-works procurement or with drilling contracts already concluded;
- Production: 4 wells completed, other wells in progress;
 9 surface facilities completed, other 28 in various preparation stages;
 Recompletion, reactivation and capitalizable repairs for 201 wells;
- Depogaz: extension of the storage capacity in Sarmasel and of increase of the daily extraction capacity in Bilciuresti;
- 2024 CAPEX are financed from the company's funds, loans/bonds for Neptun Deep project, and the PNI for the new plant.
- 2022 CAPEX included the acquisition of 50% of Neptun Deep Project (RON 5,119 million).

Financial Performance



Summary 2024p (vs 2023)

| Revenues - total | 7,929 million RON (\square 12%) |
|------------------|-----------------------------------|
| EBITDA | 4,089 million RON (> 24%) |
| Net Profit | 3,219 million RON (<i>7</i> 15%) |

EBITDA margin $51.6\% (\searrow)$ NP margin $40.6\% (\nearrow)$ Employees (end-period) $5,977 (\searrow)$

Summary Q4 2024p (vs Q4 2023)

Revenues - total 2,300 million RON (\nearrow 5%) EBITDA 1,060 million RON (\searrow 4%) Net Profit 946 million RON (\nearrow 47%)

EBITDA margin 46.1% (\searrow) NP margin 41.1% (\nearrow)

- Revenues of RON 7.93 billion in 2024 (-12% y/y, mostly as a result of a lower gas price environment).
- Main tax expenses increased by 22% y/y jointly:

Windfall tax: RON 1,201 mln (2023: RON 890 mln);

Royalties: RON 593 mln (2023: RON 601 mln);

Energy Transition Fund: RON 24 mln (2023: RON 2 mln).

Net Profit - at a historical annual height of RON 3,219 million,
 +15% y/y; (No Solidarity Tax expense in 2024).

| ROMGAZ Group: P&L (Million RON) | 2021 | 2022 | 2023 | 2024p | %ch | Q4 | Q4 | %ch |
|---------------------------------|------------|--------------|-------------------|------------|---------------|------------|-----------|-----------------|
| | | | | | | 2023 | 2024p | |
| Revenues - of which | 5,853 | 13,360 | 9,002 | 7,929 | -11.9% | 2,192 | 2,300 | 4.9% |
| Gas Production | 4,713 | 11,292 | 7,747 | 6,564 | -15.3% | 1,853 | 1,909 | 3.0% |
| Gas acquired for resale | 330 | 15 | 20 | 20 | 2 20/ | 1 | 20 | 20. |
| Storage | 260 322 | 469 | 552 <i>407</i> | 570 376 | 3.3% -7.7% | 128 118 | 175 68 | 36.7% -42.4% |
| Electricity Other services | 322 166 | 1,331 173 | 203 | 290 | 43.0% | 71 | 95 | 33.1% |
| Other income | 170 | 80 | 122 | 62 | -49.5% | (81) | | -119.9% |
| Cost of commodities sold | (282) | (184) | (107) | (120) | 11.9% | (5) | (53) | 946.6% |
| Changes in inventory | 75 | (2) | (6) | 48 | | 15 | (34) | |
| Work performed and capitalised | , , | n/a | 251 | 307 | 22.4% | 58 | 85 | 45.9% |
| Raw materials | (81) | (118) | (152) | (200) | 31.9% | (35) | (56) | 59.5% |
| Exploration expense | (1) | (60) | (85) | (79) | -7.0% | (36) | (22) | -38.0% |
| Headcount expense | (767) | (846) | (1,083) | (1,202) | 11.0% | (321) | (362) | 12.7% |
| Taxes & duties | () | (6,954) | (1,496) | (1,827) | 22.1% | (297) | (585) | 96.5% |
| Other gains and losses | 23 | (9) | (18) | (31) | 76.3% | (6) | (20) | 234.8% |
| Impairment on trade receivables | 350 | (55) | (58) | 38 | | (61) | 33 | |
| Greenhouse gas certificates | | n/a | (243) | (181) | -25.6% | (59) | (51) | -14.6% |
| Third party services and other | | n/a | (713) | (640) | -10.2% | (254) | (189) | -25.7% |
| Other expenses | (2,539) | (659) | - | - | | - | - | |
| EBITDA | 2,785 | 4,532 | 5,402 | 4,089 | -24.3% | 1,107 | 1,060 | -4.2% |
| EBITDA margin | 47.6% | 33.9% | 60.0% | 51.6% | | 50.5% | 46.1% | |
| D&A | (686) | (550) | (505) | (605) | 19.9% | (115) | (176) | 52.9% |
| EBIT | 2,099 | 3,982 | 4,898 | 3,484 | -28.9% | 991 | 883 | -10.9% |
| EBIT margin | 35.9% | 29.8% | 54.4% | 43.9% | | 45.2% | 38.4% | |
| Net Interest income | 58 | 177 | 213 | 190 | -10.8% | 41 | 44 | 8.9% |
| PROFIT BEFORE TAX | 2,157 | 4,154 | 5,067 | 3,605 | -28.9% | 1,020 | 891 | -12.6% |
| Income tax | (242) | (1,608) | (2,255) | (386) | -82.9% | (376) | 54 | |
| NET PROFIT | 1,915 | 2,547 | 2,812 | 3,219 | 14.5% | 643 | 946 | 47.0% |
| Net margin | 32.7% | 19.1% | 31.2% | 40.6% | | 29.4% | 41.1% | |

All figures are consolidated

Financial Performance



- End-December 2024: total cash of RON 4,477 million (cash, bank depos and government's treasury bonds);
- Net Cash position: RON 1,157 million*;
- **EMTN** programme started with EUR 500 million bonds fully subscribed on Sept 30, 2024; the issue has an annual coupon of 4.75%, and a 5-year maturity on Oct 7, 2029.
- Credit line of EUR 150 million from Banca Transilvania, in Sept 2024;
- Credit facility of EUR 325 million on March 30, 2022, for 5 years, to partially finance the acquisition of Neptun Deep Project -(around EUR 162 million in balance at end-2024).

| ROMGAZ Group: Cash Flow Statement (Million RON) | 2021 | 2022 | 2023 | 2024p |
|---|-------|---------|---------|---------|
| Net profit for the period | 1,915 | 2,547 | 2,812 | 3,219 |
| Operating Cash Flow before Δ WC and Income tax | 2,476 | 4,650 | 3,502 | 1,889 |
| Movements in working capital | 325 | (782) | 65 | 940 |
| Net Cash flows from operating activities | 2,568 | 3,452 | 3,566 | 2,829 |
| Net Cash flows from investing activities | 1,193 | (5,130) | (3,271) | (3,109) |
| Net Cash flows from financing activities | (597) | (18) | (1,643) | 1,597 |
| Net change in cash and cash equivalents** | 3,163 | (1,697) | (1,349) | 1,317 |

^{*} Computed as (Total Cash - Short&Long-term Borrowing)

^{**} This line reflects only the change in "Cash and equivalent" (i.e. bank accounts with maturity below 3 months)

| ROMGAZ Group: Balace Sheet (Million RON) | Dec 31, | Dec 31, | Dec 31, | Dec 31, |
|--|---------------|----------------|----------------|-----------------|
| Total non-current assets, thereof | 2021 5,565 | 2022 10,422 | 2023 11,403 | 2024p 14,034 |
| Tangible assets | 5,241 | 5,039 | 5,892 | 8,403 |
| Other intangible assets | 16 | 5,140 | 5,136 | 5,131 |
| Investment in associates | 26 | 29 | 33 | 59 |
| Deferred tax asset | 270 | 199 | 324 | 421 |
| Right of use asset | 7 | 9 | 12 | 13 |
| Total current assets, thereof | 5,728 | 3,906 | 5,063 | 5,927 |
| Inventories | 305 | 284 | 302 | 394 |
| Trade and other receivables | 1,352 | 1,374 | 1,399 | 838 |
| Bank deposits other than cash/cash | • | , | , | |
| equivalenys | 418 | 100 | 2,505 | 2,625 |
| Cash and cash balances | 3,580 | 1,884 | 535 | 1,852 |
| Greenhouse Gas Certificates | n/a | n/a | 209 | 137 |
| Total assets | 11,293 | 14,328 | 16,466 | 19,961 |
| Shareholders' Equity | | | | |
| Share capital | 385 | 385 | 385 | 3,854 |
| Reserves | 2,999 | 3,579 | 4,971 | 3,971 |
| Retained earnings | 5,597 | 6,112 | 6,205 | 6,375 |
| Total Shareholders' Equity | 8,981 | 10,077 | 11,561 | 14,200 |
| Non-current liabilities, thereof | 807 | 1,743 | 1,753 | 3,892 |
| Borrowings | | 1,126 | 808 | 485 |
| Bonds | | | | 2,476 |
| Provisions | 413 | 211 | 374 | 328 |
| Deferred revenue | 230 | 230 | 371 | 387 |
| Retirement benefit obligation | 156 | 169 | 189 | 205 |
| Current liabilities, thereof | 1,505 | 2,508 | 3,152 | 1,870 |
| Trade payables and other liabilities | 71 | 110 | 272 | 457 |
| Contract liabilities | 204 | 263 | 154 | 290 |
| Current tax liabilities | 52 | 1,177 | 1,767 | 59 |
| Provisions | 237 | 321 | 122 | 166 |
| Borrowings | | 322 | 323 | 323 |
| Bonds | | | | 25 |
| Other liabilities | 939 | 312 | 512 | 544 |
| Total liabilities | 2,312 | 4,251 | 4,904 | 5,762 |
| Total equity and liabilities | 11,293 | 14,328 | 16,466 | 19,961 |



ESG MINDSET TO ENHANCE EFFICIENCY



Net zero CO₂ emissions by 2050!

Annual natural gas output decline below 2.5%

EBITDA margin 25-40% ROACE ≥ 12% Minimum 10% reduction of carbon, methane and other gas emissions by 2030

Develop the portfolio of resources focused on mitigating climate change effects

Electricity and energy with low CO2 emissions with large scale use of renewable energy sources, seeking opportunities on the hydrogen market

Digital transformation of the company and supporting innovations to increase efficiency and to support new development directions

Create long-term relationships with equal profitability for both the market and social environment



Continue to develop the gas resources portfolio

> Focused on mitigating climate changes effects, resilient hydrocarbons, operational safety and reliability

Maximize the recovery factor of hydrocarbon reserves

Currently:

16 Reservoirs cover 63.5%

Targets:

- ▶ Extend production period for mature gas fields;
- ▶ Reduce emissions & increase production efficiency
 - implement a NOx emissions management system
 - rehabilitation projects in mature fields
 - 10% reduction of technological gas consumptions

28 new exploration wells

2.5% annual production decline

Increase the on- and off-shore hydrocarbon resources & reserves portfolio

Exploration-development-production activities in gas fields under concession

OFFSHORE gas exploitation in the Black Sea:

- **Neptun Deep Project**
- **Trident Project**



Sustainable Energy / Commercial Portfolio and Business Diversification

Electricity and Energy with Low CO2 Emissions

- Production of photovoltaic energy Implementation of renewable energy production projects with a total capacity of 180 MW by 2030; One solar park project under final analysis (feasibility study completed) with a capacity of over 40 MW; Solutions to purchase ready-to-build projects are under analysis.
- Assess the feasibility to construct new gas-fired power plants including use of green energy and hydrogen subject to secure financing / access grants;
 - Assessment of feasibility and implementation of power plants projects (greenfield or brownfield) by ROMGAZ or in partnership(s).
- Assessing the feasibility to book capacity in gas-fired power plants, with ROMGAZ keeping the title on natural gas and on resulting electricity

Business Diversification

- Green/brown field projects in the distribution sector
- Methanol and olef production units, potentially in partnerships (with opportunity / feasibility studies)
- > Gas to Power projects to exploit marginal/isolated natural gas reservoirs
- > Hydrogen production for the use of final customers (assessment and feasibility studies), potentially in partnerships

Commercial Portfolio Diversification and Market Share Increase

Increase domestic market share by min 3% by 2025 (vs 2021) to maximize the added value

- Attract large end-customers in the wholesale market;
- Access retail clients in the supply market;
- Develop the trading activity.

Regional sale of products: Development of trading activity at regional level.



Decarbonization Policy / Digital Transformation / Social Responsibility

Decarbonization Policy

Min 10% reduction of carbon, methane & other gas emissions by 2030 (10-10-10, vs 2020)

- Implement a Nox emissions management system
- Electrically-driven drilling rigs, use of flow-back closed systems at technological well groups
- Reduce flare gas through methane capture systems and methane added value solutions.
- 10% reduction of technological gas consumptions
- Modernize equipment and facilities, sustainable gas production
- Energy with low CO2 emissions, seek opportunities on the hydrogen market
- Assess the feasibility to inject CO2 in depleted gas reservoirs to secure future carbon storage

NetZeRomGAZ in our business - to reach net zero CO2 emissions by 2050

Digital transformation

Management, control and automation of production infrastructure to optimize equipment operation under safe and reliable conditions, with low environment impact

- > SCADA the project will implement a centralized system real time monitoring, control and reporting
- > Extended data network capacity and diversified electronic services

Social Responsibility Engagement

Win-Win relationships with the market and social environment



06 EXPERIENCED MANAGEMENT

Management team



ROMGAZ is led by an **experienced** team of professionals. The Group employs **over 5,900 people**. More than **90% of its operational team** has been with ROMGAZ for **more than 15 years**. As a result of this experience, ROMGAZ Group has developed extensive expertise in conventional natural gas production in Romania which is reflected in ROMGAZ's proven track record.

Board of Directors

- The General Meeting of Shareholders is ROMGAZ's management body, deciding operational and economic policies
- GMS appointed **Board of Directors** for a 4-year term (starting with March 2023), which includes **seven members** (six non-executive & one executive) with economics & legal backgrounds
- The BoD includes 5 independent members.

Management

- The Board of Directors has delegated the management of ROMGAZ to three officers, appointed for a 4-year mandate, starting with May 2023:
 - the Chief Executive Officer ("CEO"), Răzvan Popescu
 - the Deputy Chief Executive Officer ("Deputy CEO"), Aristotel Marius Jude
 - the Chief Financial Officer ("CFO"), Gabriela Trânbitas.

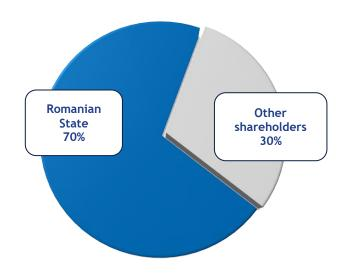
| Name | BoD role | Status | Professional background |
|-------------------------|-----------|--------------------------------|-------------------------|
| Dan Dragoș Drăgan | President | Non-executive, non-independent | Economist |
| Aristotel Marius Jude | Member | Executive, non-independent | MBA / Lawyer |
| Marius-Gabriel Nuț | Member | Non-executive, independent | MBA / Economist |
| Răzvan Brasla | Member | Non-executive, independent | Economist |
| Gheorghe Silvian Sorici | Member | Non-executive, independent | Economist |
| Botond Balazs | Member | Non-executive, non-independent | Lawyer |
| Elena-Lorena Stoian | Member | Non-executive, independent | Lawyer |



BLUE CHIP ON THE BVB

Shareholding Structure and Stock Performance





| 12-Month: Share Price Performance on the BVB | | | | |
|--|-----------|-----------|--|--|
| Period | Min (RON) | Max (RON) | | |
| Q1/24 | 4.96 | 5.58 | | |
| Q2/24 | 5.10 | 6.13 | | |
| Q3/24 | 4.32 | 6.13 | | |
| Q4/24 | 5.00 | 5.60 | | |

12M Total Traded Value (Q1 2024 - Q4 2024): 762 million RON or 0.6 million EUR/day

- The 4th largest domestic stock traded on the BVB*) mkt cap of EUR 4.6 bn;
- The 5th most traded stock on the BVB **);
- Included in BVB's main indices (weighing 17% in energy and utilities BET-NG index, and between 9%-11% in BET, BET-XT, BET-TR, ROTX);
- GDRs delisting from the LSE effective delisting and cancellation of trading starting December 31, 2024.

Total no of shares: 3,854.22 million RON



^{*)} BVB Monthly Reports

^{**)} Based on BVB's latest trading statistics





Financial Calendar 2025

Feb 28: Release of 2024 Preliminary Financial Results

Feb 28: Conference call with financial analysts and investors

April 29: SGM for approval of 2024 Financial Results

April 30: Release of 2024 Annual Financial Results

May 15: Release of Q1 2025 Financial Results

May 16: Conference call with financial analysts and investors

Aug 14: Release of H1/Q2 2025 Financial Results

Aug 14: Conference call with financial analysts and investors

Nov 14: Release of 9M/Q3 2025 Financial Results

Nov 14: Conference call with financial analysts and investors

E-mail:


investor.relations@romgaz.ro

Investor Relations Department:

Manuela Ogrinja, CFA Alexandra Posea Mihnea Dinescu

Capital Market Department:

Adina Ștefănescu, MBA Simona Banea Cristina Hulpuș Anca Deac



Thank you for your attention!